Eurasian Journal of Physics and Functional Materials

Volume 7 | Number 3

Article 3 Pages: 155 - 165

9-22-2023

Computational scheme for breakup of 11Be on light targets

D. S. Valiolda

Joint Institute for Nuclear Research;Al-Farabi Kazakh National University;Institute of Nuclear Physics ,Russian Federation

D. M. Janseitov Joint Institute for Nuclear Research;Institute of Nuclear Physics;L.N.Gumilyov Eurasian National University ,Russian Federation

V.S. Melezhik Joint Institute for Nuclear Research;Dubna State University ,Russian Federation ,

Follow this and additional works at: https://www.ephys.kz/journal

Part of the Materials Science and Engineering Commons, and the Physics Commons

Recommended Citation

Valiolda, D. S.; Janseitov, D. M.; and Melezhik, V.S. (2023) "Computational scheme for breakup of 11Be on light targets," *Eurasian Journal of Physics and Functional Materials*: Vol. 7: No. 3, Article 3. DOI: https://doi.org/10.32523/ejpfm.2023070303

This Original Study is brought to you for free and open access by Eurasian Journal of Physics and Functional Materials. It has been accepted for inclusion in Eurasian Journal of Physics and Functional Materials by an authorized editor of Eurasian Journal of Physics and Functional Materials.

Eurasian Journal of Physics and Functional Materials

2023, 7(3), 155-165

Computational scheme for breakup of ¹¹Be on light targets

D.S. Valiolda^{1,2,3}, D.M. Janseitov^{*,1,3,4}, V.S. Melezhik^{1,5}

¹Joint Institute for Nuclear Research, Dubna, Russia

²Al-Farabi Kazakh National University, Almaty, Kazakhstan

³Institute of Nuclear Physics, Almaty, Kazakhstan

⁴L.N.Gumilyov Eurasian National University, Nur-Sultan, Kazakhstan

⁵Dubna State University, Dubna, Russian Federation

E-mail: d.janseit@inp.kz

DOI: **10.32523/ejpfm.2023070303** Received: 24.09.2023 - after revision

> We investigate the Coulomb breakup of the ¹¹ Be halo nuclei on a light (carbon) target within nonperturbative time-dependent approach including the low-lying resonance $5/2^+$ of ¹¹ Be (E= 1.232 MeV). We had found considerable contribution of the low-lying resonances ($5/2^+$, $3/2^-$ and $3/2^+$) to the breakup cross section of ¹¹ Be on a heavy (²⁰⁸ Pb) target at our previous calculations. The developed computational scheme is extended to study the breakup of ¹¹ Be on a light target. This work is the initial step, where the convergence and accuracy of the computational scheme is tested.

> Keywords: light halo nucleus; Coulomb breakup; breakup cross section; low-lying resonances, computational scheme

Introduction

Exotic nuclei with neutron halos are of great interest due to unusual properties such as the increased radius of matter density distributions which is significantly larger than that of their isobars, exceptionally low binding energy for one or two neutrons. The unusual properties of such nuclei with neutron halos manifest themselves in direct nuclear reactions. The unusual size of these nuclei is now understood as a consequence of their exceptionally low binding energy for one or two neutrons [1, 2].

Due to the weak coupling, valence neutrons can tunnel far from the nuclear core and, with a high probability, be in the classically forbidden region [3, 4]. Thus, they form a sort of neutron halo around the nucleus, which exhibits the same characteristics (e.g. size, density, etc.) as stable nuclei. The second type of nuclear halo is the proton halo. They are also possible, though less probable due to the existence of a Coulomb barrier, which prevent the formation of a long tail in the nuclear density. Far from stable, halo nuclei cannot be studied by conventional spectroscopic methods and may rely on indirect methods such as nuclear reactions to obtain information about their exotic structure [5].

Typically, the structure of weakly bound exotic nuclei is studied using elastic scattering [6], breakup reactions [7], knockout [8], and transfer reactions [9]. In the case of weakly bound nuclei with a neutron halo, the breakup reaction is more preferable.

In this type of reaction, the nucleus being explored is sent to a target and the events in which the projectile breaks up into its component parts, in our case for example: halo-neutrons and the core-nucleus, are analyzed, thereby revealing its structure. To obtain valuable information about nuclear structure from reaction data, an accurate reaction model combined with a realistic description of the projectile is needed.

Various theoretical approaches have been developed to analyse breakup reactions: the coupled-channel technique with a discretised continuum (CDCC) [10, 11], the time-dependent model (TD) [12-16], methods based upon the eikonal approximation [17, 18] and others.

In this paper, the time-dependent Schrödinger equation is integrated with a non-perturbative algorithm on a three-dimensional spatial grid, where it is assumed that the projectile moves along a classical trajectory and its interaction with the target appears due to the difference between the Coulomb and nuclear interactions around the target. In our previous work [12], the time-dependent approach developed in [13, 14], was extended and successfully applied to the breakup of the ¹¹ Be halo nuclei [13, 14] on a heavy target (²⁰⁸ Pb) in a wide beam energy range (70-5 MeV/nucleon) including low-lying resonant states of ¹¹ Be. Here, we extend this approach for description of halo nuclear breakup on light targets.

An attractive feature of this method is its flexibility in choosing the interaction between the halo-nucleus, core and target, and the projectile trajectory is simultaneously classically described in the Schrödinger equation for a weakly coupled projectile halo-nucleus, which makes it possible to expand the applicability of the computational scheme to the breakup of the halo nuclei on a light target taking into account bound and resonance states in different partial and spin states of ¹¹ Be.

In present work the convergence of the computational scheme within the time-dependent model, the demanded accuracy and the convergence, over the selected value of the parameters is discussed, which is an important element for numerical calculations of breakup cross sections in this approach.

Theoretical description of the model

The neutron halo effect is due to the presence of weakly bound states of neutrons located near the continuum. One of the interesting quantum systems with a simple structure is the ¹¹ Be halo nucleus. Indeed, their bound states can be described as a core of ¹⁰ Be with which the neutron is weakly bound. In order to correctly describe the breakup process of breakup reaction ¹¹ Be+¹² C \rightarrow ¹⁰ Be+n+¹² C, it is necessary to formulate the problem in a non-perturbative way. In this work, the time-dependent Schrödinger equation is integrated with a non-perturbative algorithm on a three-dimensional spatial grid, where it is assumed that the projectile moves along a classical trajectory and its interaction develops due to the difference between the Coulomb and nuclear interactions around the target.

The time-dependent Schrödinger equation describing the dynamics of the neutron motion relative to 10 Be core in the process of collision with a light target (12 C)

$$i\hbar\frac{\partial}{\partial t}\Psi(\mathbf{r},t) = H(\mathbf{r},t)\Psi(\mathbf{r},t) = [H_0(\mathbf{r}) + V_C(\mathbf{r},t)]\Psi(\mathbf{r},t)$$
(1)

where $\Psi(\mathbf{r}, t)$ is the wave packet relative the ¹⁰Be-core. In this equation the Hamiltonian

$$H_0(\mathbf{r}) = -\frac{\hbar^2}{2\mu} \Delta_{\mathbf{r}} + V(r)$$
⁽²⁾

describes the relative motion of halo nucleon and core with reduced mass $\mu = m_n m_c / M$, which consist of neutron (m_n) , ¹⁰ Be-core (m_c) and ¹¹ Be $(M = m_n + m_c)$ masses. The V(r) interaction potential between the ¹⁰ Be-core and neutron consists of the spherically symmetric part $V_l(r)$ and the spin-orbit interaction $V_l^s(r)(ls)$, which was described in detail at [12-14].

The time-dependent Coulomb potential

$$V_{C}(\mathbf{r},t) = \frac{Z_{c}Z_{t}e^{2}}{|m_{n}\mathbf{r}/M + \mathbf{R}(t)|} - \frac{Z_{c}Z_{t}e^{2}}{R(t)},$$
(3)

is written in the center-of-mass system associated with ¹¹ Be. Here Z_c and Z_t are charge numbers of the core and target, respectively, $\mathbf{R}(t)$ represents the position of the target relative to the center of mass of the projectile, which is determined by the initial velocity and impact parameter as $\mathbf{R}(t) = \mathbf{b} + \mathbf{v}_0 t$ [13, 19].

When ¹¹ Be is far from the target $(t \rightarrow \pm \infty)$, the Coulomb potential (3) is zero. It acquires a maximum value, as seen in formula (3), if the target and the projectile approach at a minimum distance (t = 0). After the collision, this timedependent interaction $V_C(r, t)$ vanishes. Our task is to integrate the equation (1) from the initial moment of time $(t = T_{in})$, where the target and the projectile are at a large distance, and then they approach each other and again scatter over large distances $(t = T_{out})$. We write down the system of two bodies ¹⁰ Be + n, between them there is a nuclear interaction $V_n(r, t)$, which is described below. When a system of ¹⁰ Be + n approach the target (¹² C), the interaction $V_C(r, t)$ between the target and the projectile must also be taken into account (Eq.(3)).

As it has been shown in our previous studies of Coulomb breakup of ¹¹ Be at a heavy (²⁰⁸ Pb) target at a higher beam energies (70 MeV/nucleon), the time-dependent interaction between the target and projectile was accepted as a purely Coulombic. On the other hand, for lower collision energies the nuclear effect of the projectile-target interaction in the breakup cross sections is significant [12]. In this work we evaluate this effect in the case of light target (¹² C) taking into account the nuclear part $\Delta V_N(\mathbf{r}, t) = V_{cT}(r_{cT}) + V_{nT}(r_{nT})$ of the interaction between the target and projectile:

$$V(\mathbf{r},t) = V_{C}(\mathbf{r},t) + \Delta V_{N}(\mathbf{r},t)$$
(4)

In the present study, when the breakup of ¹¹ Be halo nucleus is induced by a light target (¹² C), the dissociation reaction is dominated by the nuclear interactions [14]. Here optical potentials V_{cT} and V_{nT} with the core-target $\mathbf{r}_{cT}(t) = \mathbf{R}(t) + m_n \mathbf{r}/M$ and neutron-target $\mathbf{r}_{nT}(t) = \mathbf{R}(t) - m_c \mathbf{r}/M$ relative variables, have the form:

$$V_{xT}(r_{xT}) = -V_x f(r_{xT}, R_R, a_R) - iW_x f(r_{xT}, R_I, a_I)$$
(5)

with Woods-Saxon form factors $f(r_{xT}, R_R, a_R) = 1/(1 + exp(r_{xT} - R)/a)$, where *x* stands for either core or neutron. More details of construction of the optical potential (5) are given in [12].

The analytical expression of such potentials is obtained by selecting the parameters of general form factors so as to fit the calculated scattering cross sections onto experimental data. A compilation of optical potentials for different projectiles and targets can be found in Ref. [20-23]. We use here the parameters of the optical potentials (5) from the table III of the work [24], which are given in Table I of the present paper. The potential of the core-target interaction is proposed by Al-Khalili, Tostevin, and Brooke [25] consistent with the elastic scattering of ¹⁰ Be on ¹² C (denoted as ATB in the following) [24]. For the n-¹² C interaction, commonly used parametrization of Becchetti and Greenlees [21] (BG) is considered. The expediency of using this parameterization of the nuclear part of the interaction was analyzed in the work [24].

Table 1.

Parameters of the core-target [25] and neutron-target [21] optical potentials at 67 MeV/nucleon.

$V_{l,even}(MeV)$	$V_x(MeV)$	$W_x(MeV)$	$R_R(fm)$	$R_I(fm)$	$a_R(fm)$	$a_I(fm)$
¹⁰ Be	123.0	65.0	3.33	3.47	0.80	0.80
п	34.54	13.4	2.68	2.88	0.75	0.58

The total breakup cross section is calculated as a function of the relative energy E between the emitted neutron and the core nucleus including neutron interaction with the core in the final state of the breakup process [12, 14, 26] by the formula as in [13]

$$\frac{d\sigma_{bu}(E)}{dE} = \frac{4\mu k}{\hbar^2} \int_{b_{min}}^{b_{max}} \sum_{j=l+s} \sum_{lm} |\int \phi_{lj}(kr) Y_{lm}(\hat{r}) \Psi(\mathbf{r}, T_{out}) d\mathbf{r}|^2 b db$$
(6)

Here $\phi_{ljm}(kr)$ is the radial part of the eigenfunction of the Hamiltonian $H_0(\mathbf{r})$ (2) in the continuum spectrum ($E = k^2 \hbar^2 / (2\mu) > 0$), normalized to spherical Bessel function $j_l(kr)$ as $kr \to \infty$ if if V(r) = 0. To find the states of the continuous spectrum of problem $H_0(\mathbf{r})\phi_{ljm}(\mathbf{r})(E,\mathbf{r}) = E\phi_{ljm}(E,\mathbf{r})$, we used the method of reducing the scattering problem to a boundary value problem, described in the work [27]. Summation over (l,m) in (6) includes all 16 partial waves up to $l_{max} = 3$ inclusive, as in [12].

Since the wave functions $\phi_{lj}(\mathbf{r})$ of the continuum spectrum of the Hamiltonian Eq.(2) are orthogonal to the states of the discrete spectrum of the same Hamiltonian, the elimination $\Psi_{bu}(\mathbf{r},t)\rangle = (1 - \sum_{ljm \in bound} |\phi_{ljm}(\mathbf{r})\rangle \langle \phi_{ljm}(\mathbf{r})|) |\Psi(\mathbf{r},t)\rangle$ of the bound states from the neutron wave packet after collision with the target [13] is not required here.

A more detailed description of the stationary Schrödinger solution, as well as the expansion in angular variables, the transition to a quasi-uniform radial grid, and all the details of numerical integration can be found in previous works [12-14, 26]. The parameterization of potential between the neutron and ¹⁰ Be core and how the resonant states were included in the analysis of the breakup reaction were discussed at [28] in detail.

Convergence of the computational scheme and accuracy of the approach

This work is the initial stage in the study of the breakup of the halo nucleus on a light target (12 C) by the time-dependent approach and one of the objectives of this work is to investigate the convergence of the numerical scheme. In this section, the convergence and accuracy of the numerical technique is discussed.

Time evolution in the computing the breakup cross section (6) starts at initial time T_{in} and stops at final time T_{out} by iteration over N_T time steps Δt as explained in [14]. The initial (final) time T_{in} (T_{out}) has to be sufficiently big $|T_{in}|, T_{out} \rightarrow +\infty$, fixed from the demand for the time-dependent potential $V_C(\mathbf{r}, t)$ to be negligible at the beginning (end) of the time evolution at $t = T_{in}$ (T_{out}).

The unitarity of the evolution operator of the computational approach for integration of the time-dependent Schrödinger equation (1) was shown in [13, 14]. It ensures that the normalization of the neutron wave-packet to unity is preserved with the required accuracy at chosen $-T_{in} = T_{out} = 20 \ \hbar/\text{MeV}$, the time step Δt was 0.01 \hbar/MeV following the investigation performed in Ref. [12-14, 27, 29] for the breakup of halo nucleus of ¹¹ Be on a heavy target. In this work for the breakup reaction of ¹¹ Be on a light (¹² C) target, the time interval chosen for this analysis is fixed by $-T_{in} = T_{out} = 10 \ \hbar/\text{MeV}$. As it is illustrated in Fig.1 the step of integration over the time variable $\Delta t = 0.01 \ \hbar/\text{MeV}$ and initial (final) time

 $-T_{in} = T_{out} = 10 \hbar / \text{MeV}$ in computing the breakup cross sections on a carbon target keeps the demanded order of accuracy (of a few percents).

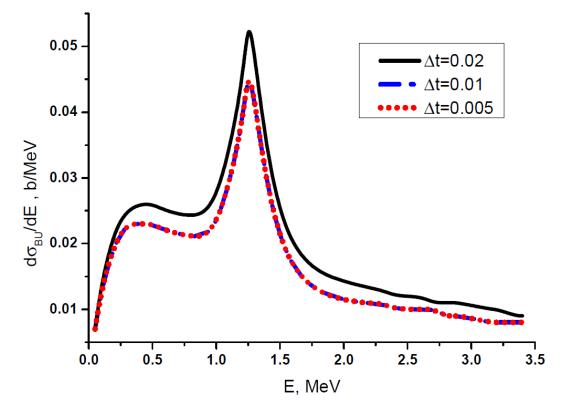


Figure 1. The convergence by the time step (Δ t= 0.005, 0.01, 0.02 \hbar /MeV) and boundary of the integral (6) $-T_{in} = T_{out}$ computing for ¹¹ Be+ ¹² C \rightarrow ¹⁰ Be+n+ ¹² C with including one resonance 5/2⁺ and two bound states 1/2⁺ and 1/2⁻. Calculations were performed for 67 MeV/nucleon initial energy, r_m =600 fm, N= 225.

For discretizing with respect to the radial variable r, a sixth-order (seven point) finite-difference approximation on a quasi-uniform grid has been used on the interval $r \in [0, r_m]$ with fixed r_m . The grid has been realized by the mapping $r \rightarrow x$ of the initial interval onto $x \in [0, 1]$ by the formula $r = r_m(e^{8x} - 1)/((e^8 - 1))$ [12, 28].

The results of the computed breakup cross section $d\sigma(E)$, b_{max}/dE of the reaction ¹¹ Be+ ¹² C \rightarrow ¹⁰ Be+n+ ¹² C at initial beam energy 67 MeV/nucleon on different radial meshes N_r =500, 1000 and 2000 are presented in Fig.2 below. The calculations are performed for different relative energies E (MeV) taking into account two bound states $1/2^+$ and $1/2^-$ and the low-lying resonance $5/2^+$ of ¹¹ Be with the position of peaks at E = 1.232 MeV. The dotted line represents the results obtained on a quasi-uniform grid with $N_r = 500$ ($\Delta x = 0.002$ fm) and $r_m = 600$ fm. It is demonstrated in graph that choosing of the radial mesh points $N_r = 500$ with $r_m = 600$ fm does not reach the convergence of integration over r step Δx . The solid line indicates the results calculated with $N_r = 2000$ mesh points (generated by the step $\Delta x = 5*10^{-3}$ and the edge at $r_m = 600$ fm gives the accuracy of integration of the order of about a few percents following the results of Fig. 3. It is important to note that the radial Schrödinger equation $H_0(\mathbf{r})$ (2) is investigated on the same radial grid as the TDSE and the radial wave functions of the ¹¹ Be bound states are normalized to unity.

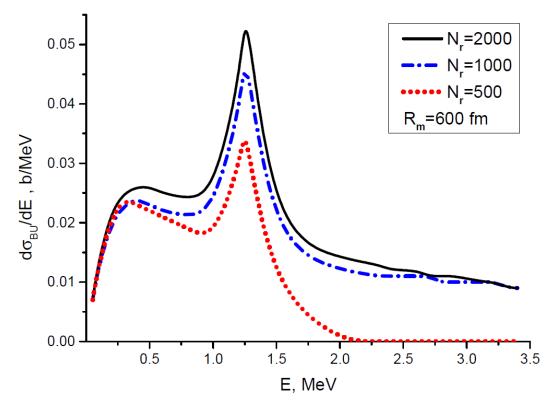


Figure 2. The convergence of the computed breakup cross section of the reaction ¹¹ Be+ ¹² C \rightarrow ¹⁰ Be+n+ ¹² C over the radial grid meshes N_r = 500, 1000, 2000 with a fixed boundary of integration r_m = 600 fm N=225, 67 MeV/nucleon.

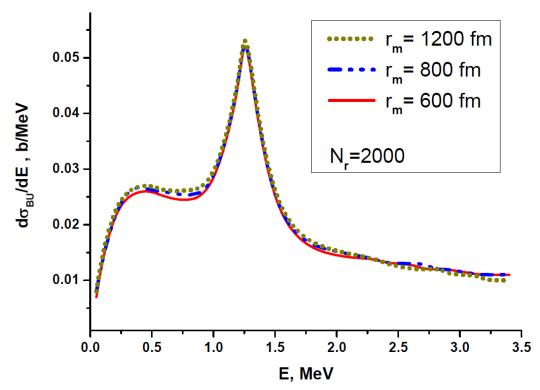


Figure 3. The convergence of the breakup cross section $d\sigma(E)$, b_{max}/dE over the boundary r_m ($r_m = 600, 800, 1200$ fm) of the radial variable with the step $\Delta x = 5*10^{-3}$, N= 225, 67 MeV/nucleon.

In the calculation of the breakup cross section the choice of edges of integration over impact parameters b_{min} and b_{max} must be carefully tested. It was investigated in previous calculations at [12-14] that the integration over the interval [30 fm, 400 fm] gives about 60 % of the calculated cross section near the maximum. As it can be seen, the demanded accuracy (to be in order of one percent) in computing the integral (6) with pure Coulomb interaction (3) is achieved as $b_{min} = 12$ fm and $b_{max} = 400$ fm in the case of the breakup of ¹¹ Be in a heavy lead target [12-14]. Here the nuclear interaction effects were simulated by a cutoff $b_{min} = 12$ fm of the impact parameters at intermediate beam energies. The inclusion of nuclear interaction $\Delta V_N(\mathbf{r}, t)$ between the projectile and the target requires the reduction of the impact parameters cutoff to $b_{min} = 5$ fm [12, 29].

For breakup reaction ¹¹ Be+¹² C \rightarrow ¹⁰ Be+n+¹² C the evolution is computed from impact parameters b_{min} = 0 fm up to b_{max}. The step Δ b is chosen in order to ensure the convergence of the integral in Eq.(6). It varies from Δ b= 0.25 fm at small b up to Δ b= 2 fm at large b as in [24].

Table 2 illustrates the convergence of the integral (3) as a function of the upper bound b_{max} for a few relative energies *E*. The total breakup cross section calculated for a collision energy of 67 MeV/nucleon taking into account bound and the low-lying resonance states $5/2^+$ of ¹¹ Be nucleus. As can be seen, the computed results with optical potential converge faster (at $b_{max} = 150$ fm) and satisfied the demanded accuracy of the integral (6).

Table 2.

Convergence of the method for the breakup cross section $d\sigma(E)$, b_{max}/dE in (b/MeV) as a function of the impact parameter b_{max} (fm) and energy *E* (MeV).

b _{max}	E=0.05	5 E=0.02	E=0.4	<i>E</i> =0.8	<i>E</i> =1.0	<i>E</i> =1.3	<i>E</i> =1.6	<i>E</i> =2.0	<i>E</i> =2.4	<i>E</i> =2.8
5	0.002	0.004	0.005	0.004	0.004	0.007	0.002	0.001	0.001	0.001
12	0.004	0.011	0.015	0.018	0.022	0.045	0.014	0.012	0.011	0.011
30	0.006	0.018	0.022	0.023	0.026	0.048	0.016	0.014	0.012	0.011
70	0.007	0.021	0.025	0.024	0.027	0.048	0.016	0.014	0.012	0.011
100	0.007	0.022	0.026	0.024	0.027	0.048	0.016	0.014	0.012	0.011
150	0.008	0.022	0.026	0.025	0.027	0.048	0.016	0.014	0.012	0.011
200	0.008	0.022	0.026	0.025	0.027	0.048	0.016	0.014	0.012	0.011

Overall, the computational time is directly proportional to the numbers of angular N and radial N_r . grid points. The splitting-up method gives a fast convergence with respect to the numbers of grid points N (angular) and N_r (quasi-uniform radial).

In order to investigate the convergence of the numerical scheme by the angular grid, we calculated the cross section $d\sigma(E)$, b_{max}/dE for a beam energy 67 MeV/nucleon at different angular grid points N = 49, 81, 121, 169, 225 (the number of basis function $N = N_{\theta} \times N_{\varphi}$, more details see in [12-14]) with including two bound states and resonance $5/2^+$ of ¹¹ Be at 67 MeV/nucleon. As it is illustrated in fig.4, the approach achieves the convergence at N = 169 ($N_{\theta} = N_{\varphi} = 13$).

One of the main task of our investigation is to extend the time-dependent approach for calculation of the breakup cross sections at low energy beams. Firstly, we investigate the convergence of computational scheme at low energies over the angular grid number N at our previous works [12, 27, 29]. For this the calculation of breakup cross section $d\sigma(E)$, b_{max}/dE for a lower beam energies with demanded accuracy of the order of one percent, the basis should be extended from N = 49 to N = 121 (see [12]) due to the slowing down of convergence. For this reason we use here N = 225 ($N_{\theta} = N_{\varphi} = 15$) basis functions for breakup cross sections of ¹¹ Be on a ¹² C at lower beam energies.

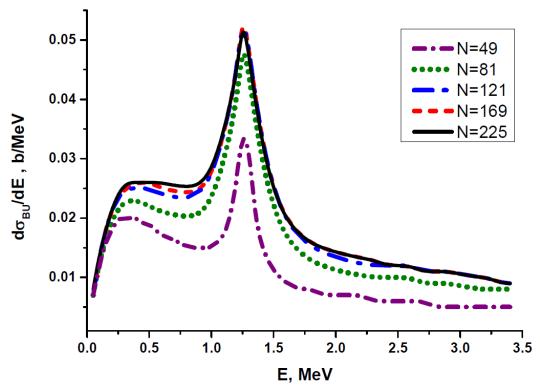


Figure 4. The convergence of the breakup cross section $d\sigma(E)$, b_{max}/dE over the number N of angular grid points N (N = 49, 81, 121, 169, 225) including resonant state $5/2^+$ of ¹¹ Be at 69 MeV/nucleon, for N=225, $N_r = 2000$, $r_m = 600$ fm.

Thus, the convergence of the computational scheme and accuracy of the method are demonstrated over all parameters of the integral (6) at 67 MeV/nucleon including two bound and low-lying resonance $5/2^+$ states of ¹¹ Be.

Conclusion

In this work the breakup of the ¹¹ Be halo nuclei on light target in intermediate (67 MeV/nucleon) beam energy within non-perturbative time-dependent approach is investigated. In this approximation, the projectile is seen as evolving in a time-dependent potential which simulates its interaction with the light target ¹² C. The following time-dependent Schrödinger equation is solved numerically.

The parameterization of potential between the neutron and ¹⁰ Be core is here adjusted not only to reproduce the two physical bound states of the nucleus,

but also its low-lying resonant state $(5/2^+)$ (for more details see [12, 29]). This resonance plays a significant role in the nuclear-induced breakup reaction. Its presence indeed leads to the occurrence of a narrow peak in the breakup cross section, which was first measured at RIKEN at 67 MeV/nucleon by Fukuda et al. [7].

Additionally, in this paper we dwelled in detail on the study of the convergence of the computational scheme. The optimal choice of convergence in terms of radial, and angular grids, time evolution and edges of the integral is shown as applied to the breakup cross section of a halo nuclei on a light target.

This work is part of a project to study the breakup of ¹¹ Be on a light target at low beam energies. A detailed analysis of the nuclear dominated breakup of ¹¹ Be on a light target halo nuclei including low-lying resonances ($5/2^+$, $3/2^$ and $3/2^+$) of ¹¹ Be with penetrating into not-investigated so far region of low beam energies is planned.

Acknowledgments

This research is funded by the Science Committee of the Ministry of Education and Science of the Republic of Kazakhstan (Grant No. AP13067742).

Additionally, authors note that the convergence of the computational scheme was analyzed with the algorithm obtained with support of the Russian Science Foundation under the Grant No. 20-11-20257.

References

[1] I. Tanihata, J. Phys. G 22 (1996) 157. [CrossRef]

[2] J. Al-Khalili, An introduction to halo nuclei. Chapter in Lecture Notes in Physics (2004). [*CrossRef*]

[3] Y. Suzuki et al., Structure and Reactions of Light Exotic Nuclei (Taylor & Francis, London, 2003) 608 p. [*CrossRef*]

[4] M. Kamimura et al., Prog. Theor. Phys. Suppl. 89 (1986) 1–10. [CrossRef]

[5] P.G. Hansen, B. Jonson, Europhysics Letters 4 (1987) 409. [CrossRef]

[6] A.Di Pietro et al., Phys. Rev. C 50 (2012) 054607 (2012). [CrossRef]

[7] N. Fukuda et al., Phys. Rev. C 70 (2004) 054606. [CrossRef]

[8] T. Aumann et al., Phys. Rev. Lett 84 (2000) 35. [CrossRef]

[9] K.T. Schmitt et al., Phys. Rev. Lett 108 (2012) 192701. [CrossRef]

[10] N. Austern et al., Phys. Rep. 154 (1987) 125. [CrossRef]

[11] R. de Diego et al., Phys. Rev. C 89 (2014) 064609. [CrossRef]

[12] D. Valiolda et al., European Physical Journal A 58 (2022) 34. [CrossRef]

[13] V.S. Melezhik, D. Baye, Phys. Rev. C 59 (1999) 3232.[CrossRef]

[14] P. Capel et al., Phys. Rev. C 68 (2003) 014612. [CrossRef]

[15] A.K. Azhibekov et al., Chin. J. Phys. 65 (2020) 292-299. [CrossRef]

[16] A.K. Azhibekov, V.V. Samarin, Bull. Russ. Acad. Sci.: Phys. 86(9) (2022) 1092-1098. [*CrossRef*]

[17] D. Baye et al., Phys. Rev. Lett. 95 (2005) 082502. [CrossRef]

[18] G. Goldstein et al., Phys. Rev. C 73 (2006) 024602. (2006) [CrossRef]

[19] T. Kido et al., Phys. Rev. C 50 (1994) R1276. [CrossRef]

[20] C.M. Perey, F.G. Perey, Atomic Data and Nuclear Data Tables **17** (1976) 1. [*CrossRef*]

[21] F.D. Bechetti, G.W. Greenless, Physical Review. 182 (1969) 1190. [CrossRef]

[22] B. Bonin et al., Nucl. Phys. A 445 (1985) 381. [CrossRef]

[23] J. Cook, Nucl. Phys. A 388 (1985) 153. [CrossRef]

[24] P. Capel et al., Phys. Rev. C 70 (2004) 064605. [CrossRef]

[25] J.S. Al-Khalili et al., Phys. Rev. C 55 (1997) R1018. [CrossRef]

[26] V. S. Melezhik, D. Baye, Phys. Rev. C 64 (2001) 054612. [CrossRef]

[27] V.S. Melezhik, Phys. Lett. A 230 (1997) 203. [CrossRef]

[28] D. Valiolda et al., Eurasian Journal of physics and functional materials **6** (2022) 165. [*CrossRef*]

[29] D. Valiolda et al., Physics of Particles and Nuclei Letters **19** (2022) 477. [*CrossRef*]